SPECIFICATIONS

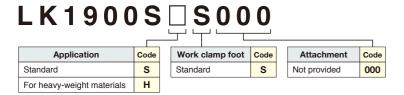
Model name	LK-1900S-SS	LK-1900S-HS			
Application	Standard	For heavy-weight materials			
Lubrication	Semi-dry head (Hook: m	ninute-quantity lubrication)			
Max. sewing speed	3,200sti/min* (at the time of delivery: 2,700sti/min*)				
Sewing area	30mm (L) :	× 40mm (W)			
Stitch length	0.1~10mm	(0.1mm step)			
Needle bar stroke	41.	2mm			
Lift of the work clamp foot	Standard 13mm (17mm when the	reverse-rotation needle-up function)			
Auto-lifter	Provided as standard	d (stepping motor type)			
Needle thread tension	Spring type dial thread tension controller				
Needle (at the time of delivery)	DP × 5 (#14)	DP × 17 (#21)			
Hook	Standard s	shuttle hook			
Number of stitches that can be stored in memory	Max. 20,000 stitches				
Number of standard patterns	51 pa	atterns			
Number of data that can be input	200 p	patterns			
Enlarging / Reducing facility	20~200% (1% step), Pattern enlargement / reduction can be done by increasing / decreasing the stitch length				
Memory medium	Internal-organs memory				
Bobbin thread counter	Provided as standar	rd (up / down method)			
Lubricating oil	JUKI New Defrix Oil No.2	2 (equivalent to ISO VG32)			
Sewing machine motor	Compact AC servomotor (direct-drive system)				
Power supply / Power consumption	Single-phase 200~240V / 250VA				
Weight	Machine head (include motor)	42kg, Control box 5.1kg			

^{*} sti/min is the abbreviation for "stitches per minute"

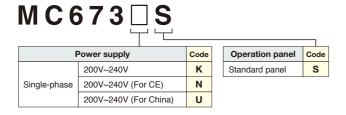
WHEN YOU PLACE ORDERS

Please note when placing orders, that the model name should be written as follows:

Machine head



Control box



● To order, please contact your nearest JUKI distributor.





• The sewing machine complies with the "Juki Group Green Procurement Guidelines" on the use of hazardous substances which is stricter than other restrictions, such as those of the RoHS Directive.

For details of JUKI ECO PRODUCTS, refer to: https://www.juki.co.jp/en/company/eco



2-11-1, TSURUMAKI, TAMA-SHI, TOKYO 206-8551, JAPAN

JUKI CORPORATION SEWING MACHINERY & SYSTEMS BUSINESS UNIT

PHONE: (81) 42-357-2370 FAX: (81) 42-357-2274 https://www.juki.co.jp/en

- * Specifications and appearance are subject to change without prior notice for improvement
- * Read the instruction manual before putting the machine into service to ensure safety.
- * This catalogue prints with environment-friendly soyink on recycle paper. * Paper from responsible sources FSC™ C001712





LK-1900S

Computer-controlled, High-speed, Bartacking Machine



Good Value Models with JUKI Quality and Friendly to Operators



Computer-controlled, High-speed, Bartacking Machine



LK-1900S

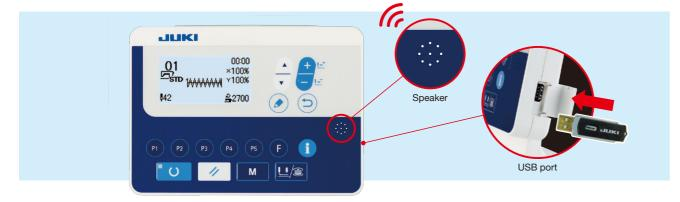
Computer-controlled, High-speed, Bartacking Machine



Standard operation panel (new model)

Voice guidance for the operator

This sewing machine is provided as standard with the voice-guidance system with clock function. This voice guidance can be used for the purpose of production support such as giving the operator information about the number of pieces produced, work progress management and the operation rate of sewing machine, though the initial setting is required.



- Bartacking data contained in a pattern number can be changed with ease by means of the pattern enlargement / reduction function. This operation can be done by entering the scale ratio through the operation panel.
- Standard sewing patterns can be registered to the pattern keys P1 to P50. In addition, the registered patterns P1 through P25 can be called up by a touch of the corresponding pattern key. It is advised to register 25 sewing patterns you use frequently to the pattern keys P1 to P 25 in order to improve workability.
- The operation panel is provided as standard with a USB port. This means that the sewing machine data management and software updating can be carried out with ease by means of the USB port.

JUKI's established quality is achieved with simplified functions

Higher productivity

This sewing machine shortens the total cycle time with its improved capabilities such as the maximum sewing speed of 3,200 sti/min, quick acceleration at the beginning of sewing and quick deceleration at the end of sewing, increased thread trimming speed and work clamp foot lifting speed.

Higher flexibility

This sewing machine quickly carries out sewing of various kinds of sewing patterns.

The sewing machine is provided as standard with 51 sewing patterns with different stitch directions and number of stitches, such as large bartacking, small bartacking, straight line tacking. The operator can select the best-suited sewing pattern according to the given process. (In some cases, the work clamp foot and other parts may be required to be changed.)

The sewing machine provides the sewing area of 30 mm (length) × 40 mm (width).

With its large sewing area, this sewing machine can be fully utilized for sewing various kinds of sewing patterns such as lengthwise bartacking. In addition, the sewing machine has such a large memory capacity to store many different scale ratios, numbers of stitches and numbers of sewing patterns, thereby ensuring improved flexibility.

Feed control systems

The Y- θ intermittent feed system that JUKI has developed for many years has been adopted for the feed control of the LK-1900S.

The LK-1900S comes in two different types to allow customers to select the best-suited one.

- The LK-1900S comes in two different types; i.e., S type (Standard) and H type (for Heavy-weight materials).
 Customers may select one of these types according to their applications.
- The sewing machine has adopted a sufficient-in-power 550-W motor. With this motor, the sewing machine allows the needle to penetrate into heavy-weight materials smoothly.



LK-1900S-S type (Bartacking pocket lip of suits)



LK-1900S-H type (Bartacking crotch of jeans)

Area expansion model

LK-1900SSS000/X75023

This machine is a special model that expands the sewing area to 50 mm (W) $\times 50 \text{ (L)}$ mm. It corresponds to the sewing size such as the elastictape connection of the boxer pants, the box sewing of the sleeve spread, and the attach the Velcro.

The presser foot of this machine is equipped with the standard presser foot (40mm(W) × 30mm(L)). Please arrange the presser foot as necessary.



SPECIFICATIONS

Application	Standard
Lubrication	Semi-dry head (Hook: minute-quantity lubrication)
Max. sewing speed	3,200sti/min* (at the time of delivery: 2,700sti/min*)
Sewing area	50mm (W) × 50mm (L)
Stitch length	0.1~10mm (0.1mm step)
Lift of the work clamp foot	Standard 13mm (17mm when the reverse-rotation needle-up function)

Needle (at the time of delivery)	DP × 5 (#14)
Number of stitches that can be stored in memory	Max. 20,000 stitches
Number of standard patterns	51 patterns
Number of data that can be input	200 patterns

*sti/min is the abbreviation for "stitches per minut

Improved operability

Longer distance from machine arm to needle ensures comfortable work

The slim-in-shape machine head has been designed to provide a longer distance from machine arm to needle to improve ease of handling the material and of carrying out continuous work.





Location of the hand pulley allows the operator to check the needle entry with ease

The hand pulley is located at the arm of machine head. This arrangement helps the operator visually check the needle entry with ease.

Excellent responsiveness promises comfortable work

The direct-drive system that directly connects the compact AC servomotor to the main shaft of the sewing machine has been adopted. This system enables quick startup and promises increased stopping accuracy, thereby contributing to improved responsiveness.





LED light light quantity in five levels + light-out function

The LED light that illuminates the needle entry area is provided as standard. The LED light is provided with the six-step changeover switch to control its brightness and light-out.

Work clamp foot lifting height max.17mm

The sewing machine is provided as standard with the stepping-motor type work clamp foot lifting device. The maximum lifting amount of the work clamp foot is 17 mm.

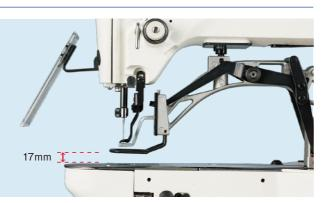


TABLE OF THE WORK CLAMP FOOT

	No. of work clamp foot	1	2	3	4	5	6	7	8
		13518659(asm.)			13548557(asm.)	13542964(asm.)	135481	13542451(asm.)	
	Work clamp foot	ç	20 v. 88		04	33.4	5.04	9 28 7 5	10 23 8 8 8 8 8 8 8 8 8 8 8 8 8 8 8 8 8 8
		14116107	14116404	14116800	14116305	14116206	13548003	13554803	14116602
			(without knurl)	(without knurl)					
	Feed plate	25	25	50	21.2	11.4	25	27.4	24
F	inger guard*			26224204			1354	8300	26224204
Application code	S (standard)	Installed on machine head	Option	Option	_	Option	Option	_	Option
Applicati	H (heavy-weight)	-	_	-	Option	_	_	Installed on machine head	_

	No. of work clamp foot	9	10	11	12	13	14	15	16
		13571955(asm.)		13561360(asm.)	14137509(Right) 14137608(Left)	40021871(Right) 40021872(Left)	40021874(Right) 40021875(Left)	40021877(Right) 40021878(Left)	40021880(Right) 40021881(Left)
	Work clamp foot	50 50 50 50 50 50 50 50 50 50 50 50 50 5		8	9 9 9 9 9 9 9 9 9 9 9 9 9 9 9 9 9 9 9	14 0	65 25 25 25 25 25	900	6 4 4 4 4 4 4 4 4 4 4 4 4 4 4 4 4 4 4 4
		14116503	14116909	14116701	14137707	40021873	40021876	40021879	40021882
		(without knurl)	(without knurl)	(without knurl)	(without knurl)	(with knurl)	(with knurl)	(with knurl)	(with knurl)
	Feed plate	25 04	5.6	22	30	14.4	a constant	O GIOS	O Ordo
	Finger guard*		1413	5305			2622	4204	
0000	S (standard) H (heavy-weight)	Option	Option	Option	_	Option	Option	Option	Option
, to 0	H (heavy-weight)	-	_	_	Option	_	_	_	_

^{*} Install a finger guard suitable for each work clamp foot when replacing the work clamp foot.

TABLE OF THE STANDARD PATTERNS

			er of	Sewing size (mm)		work foot
	No.	Stitch diagram	Number of stitches	Length- wise	Cross- wise	No. of work clamp foot (Note 2)
	1	∞72 2 2 2 2 2 2 2 2 2 2 2 5 5 5 5 5 5 5 5				1
	(51)	<i>₩</i>		2.0	16	3
						1
	2			2.0	10	2
			42			1
	3*	₩₩₩₩₩₩₩		2.5	16	4
						-
	4*	}		3.0	24	6
						7
ing	5	******* *****************************		2.0	10	2
ırtack		8 # 8 # 8 # 8 # #	28			3
Large bartacking	- *	% የ⊜ጸጸጸጸ <i>ሽ</i> ሽ	20	0.5	40	1
La	6*			2.5	16	4
		~~~~~~~~~~~~~~~~~~~~~~~~~~~~~~~~~~~~~~				1
	7	7 <b>MMMM</b>		2.0	10	3
			36			1
	8*	<b>₩₩₩₩₩₩</b>		2.5	16	4
				56 3.0	24	6
	9*	₩₩₩₩₩₩₩₩	56			7
	10*	M/////////////////////////////////////	64	3.0	24	6
		0.0000000000000000000000000000000000000				7
	11	**************************************	21	2.5	6	
ng		3 8 8 8 8				
ırtacki	12		28	2.5	6	8
Small bartacking	12	1888888	20	2.5	0	0
S		ATTITITITE				
	13		36	2.5	6	
	14		14	2.0	8	
cking						
Large bartacking	15		21	2.0	8	5
Large						
	16	<b>}</b>	28	2.0	8	
		··				

		Sewing size (mm)		work		
	No.	Stitch diagram	Number of stitches	Length- wise	Cross- wise	No. of work
	17		21	0	10	1 2 3
	18			0	10	1 2 3
tacking	19		28	0	25	6
Linear bartacking	20		36	0	25	6
	21		41	0	25	6
	22		44	0	35	(Note 3
	23	(a) My (b) (b) (b) (c) (d) (d) (d) (d) (d) (d) (d) (d) (d) (d	28	20	4.0	
bartacking	24	(a) (b) (b) (c) (d) (d) (d) (d) (d) (d) (d) (d) (d) (d	36	20	4.0	0.10
Lengthwise bartacking	25	© MMMMM (gold more)	42	20	4.0	9, 10
	26	(Bottom)	56	20	4.0	
6	27	(Top)	18	20	0	
Lengthwise linear bartacking	28	(Top)	21	10	0	11
engthwise lin	29	(Top)	£1	20	0	11
ĭ	30	(Top)	28	20	0	

	No.	Stitch diagram	Number of stitches	Length-wise	Cross wise size	No. of work clamp foot
	31		52	7	10	13
	32	<b>***********************</b>	63	7	12	13
	33		24	6	10	13
Semilunar bartacking	34		31	6	12	13
Semilunar	35		48	10	7	14
	36		48	10	7	14
oartacking		37	90	3		6
Large size bartacking	37			J	24	7
Knit goods bartacking	38		28	2	8	5
ırtacking	39		28	- ø12		10
Round bartacking	40		48			16

		0111 1 11	er of	Sewin (m		work foot
	No.	Stitch diagram	Number of stitches	Length- wise	Cross- wise	No. of work clamp foot (Note 2)
	41	MAAAAA	29	20	2.5	
	42	WWWWW   WWWWW	39	25	2.5	
bartacking	43	₩ <del></del> ₩₩₩₩₩₩	45	25	2.5	10
Lengthwise bartacking	44	######################################	58	30	2.5	12
	45		75	30	2.5	
	46	<b>3</b> 000000000000000000000000000000000000	42	30	2.5	
	47		91			
Radial tacking	48		99	Ø	8	15
Radial	49		148	ø8		. 5
	50		164			